SHORT COMMUNICATION

Open Access

Ultrasound-assisted synthesis of 2,4-thiazolidinedione and rhodanine derivatives catalyzed by task-specific ionic liquid: [TMG][Lac]

Suresh^{*} and Jagir Singh Sandhu

Abstract

Background: Synthesized arylidene derivatives of rhodanine and 2,4-thiazolidiendione have potent pharmacological activities, and these are also key substrates for the preparation of clinically used antidiabetics.

Findings: Some 1,1,3,3-tetramethylguanidine-based task-specific ionic liquids (TSILs) **1a-1e** were prepared and employed to the catalyzed solvent-free Knoevenagel condensation of 2,4-thiazolidinedione **3a** and rhodanine **3b** with a variety of aldehydes.

Conclusions: Best results were obtained with 1,1,3,3-tetramethylguanidine lactate ([TMG][Lac]) **1c**. The TSIL used can be easily recovered and recycled, yielding products **4**–**5** in excellent yields under ultrasonic environment without the formation of any side products or toxic waste.

Keywords: 2,4-thiazolidinedione, Rhodanine, Knoevenagel condensation, Recyclability, Task-specific ionic liquid

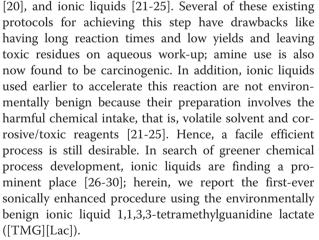
Findings

Background

2,4-thiazolidenedione (TZD) is an attractive scaffold because of its prestigious position in medicinal chemistry as this unit is responsible for numerous pharmacological and biological activities, e.g., antidiabetic [1,2], antidiarrheal [3], anticonvulsant [4], antimicrobial [5], antihistaminic [6], anticancer [7], anti-HIV [8], 15-hydroxyprostaglandin dehydrogenase inhibitors [9], and anti-ischemic [10]. The position of these molecules seems to be most significant as they are a subset of commercially employed non-insulindependent diabetes mellitus and insulin-sensitizing agents (Figure 1) such as rosiglitazone, epalrestat, ciglitazone, AD-5061, pioglitazone, and so on.

Several methods have been developed for their condensation with aldehydes as this is a crucial step in the production of the above clinically used drugs (Figure 1), and thus, this condensation is of commercial value. To achieve this end, several production protocols are reported employing several catalysts used such as amines [11], amine derivatives [12], amines salts [13], baker's yeast [14], sodium acetate [15-17], glycine [18,19], KF-Al₂O₃

* Correspondence: jind_suresh7@rediffmail.com

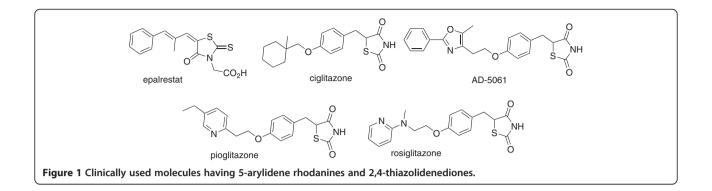


This ionic liquid based on TMGs is stable and easy to prepare in the laboratory, e.g., [TMG][Lac] **1c** is prepared by neutralizing TMG with lactic acid [31]. [TMG] [Lac] has already been reported to accelerate important reactions such as Henry reactions, hydrogenation of ole-fins, hydrogenolysis of glycerol, aldol reaction, and so on [32-38]. Our own interest in ionic liquids (ILs) and in green synthetic transformations [29,30] prompted us to explore the catalytic activities of TMG-based ILs in the synthesis of 2-TZD and rhodanine derivatives. On top of



© 2013 Suresh and Sandhu; licensee Springer. This is an Open Access article distributed under the terms of the Creative Commons Attribution License (http://creativecommons.org/licenses/by/2.0), which permits unrestricted use, distribution, and reproduction in any medium, provided the original work is properly cited.

Department of Chemistry, Punjabi University, Patiala, Punjab 147 002, India



all these factors, sonication is finding extensive use as it saves time and is environmentally friendly [39-41].

Results and discussion

In our initial pilot experiments, ionic liquids **1a-1e** based on TMGs were used to catalyze condensation of 4-methoxybenzaldehyde **2a** with 2,4-thiazolidinedione **3a** (Table 1). The best results were obtained when the reaction was catalyzed by task-specific ionic liquid (TSIL) [TMG][Lac] **1c** under ultrasound irradiations at 80°C for 20 min (Table 1, entry 3) among the ILs **1a-1e**. The amount of catalyst **1c** was also established as 20 mol% by carrying out reactions of **2a** with **3a** using different amounts of catalyst (5 to 50 mol%).

To check the effect of catalyst, temperature, and ultrasound irradiations, a set of reactions was performed using different reaction conditions such as heating alone (Table 2, entry 2), ultrasound alone (Table 2, entries 6 and 7), heating along with ultrasound irradiations (Table 2, entries 5 to 10), and in the absence of both (Table 2, entry 1). Conclusively, catalyst, temperature, and ultrasound irradiations are all equally important to accelerate the Knoevenagel condensation of arylaldehydes **2** and 2,4-thiazolidenedione/rhodanine **3** to afford 5-arylidene-2,4-thiazolidinediones and 5-arylidenerhodanines **4–5** with excellent yields (Table 2, entry 9).

Further, a variety of carbonyl compounds such as aromatic aldehydes **2a-2b**, heterocyclic aldehydes **2c-2e** (furan-2-carbaldehyde **2c**, thiophene-2-carbaldehyde **2d**, and 3-formylchromone **2e**) were condensed with 5-membered active hydrogen compounds 2,4-thiazolidinedione **3a** and rhodanine **3b** in the presence of 20 mol% **1c** under ultrasound irradiations at 80°C under solvent-free conditions to provide Knoevenagel products **4–5** in excellent yields (Scheme 1). Aromatic aldehydes **2a-2b** afforded excellent yields in a shorter reaction time, whereas heterocyclic **2c-2e** gave high yields in a slightly long reaction time (Table 3).

Active methylene compounds **3a-3b** afforded the Knoevenagel products selectively with exo-double bond without the formation of other side products/bis-products as shown in Scheme 2. Electron-withdrawing and electron-donating groups on aromatic aldehyde showed a slight diversion in the rate of reaction and yields, i.e.,

	$MeO \xrightarrow{2a} 2a 3a \xrightarrow{O} H + S \xrightarrow{O} H + S \xrightarrow{ILs (20 mol\%)} MeO \xrightarrow{O} H + S \xrightarrow{O} $		
Entry	ILs (20 mol%)	Time (min)	 Yield (%) ^a
1	[TMG][CH ₃ COO ⁻]: 1a	50	92
2	[TMG][CF ₃ COO ⁻]: 1b	120	85
3	[TMG][CH₃CHOHCOO [–]]: 1c	20	95
4	[TMG][CH ₃ CH ₂ COO ⁻]: 1d	75	91
5	[TMG][(CH ₃) ₂ CH ₂ COO ⁻]: 1e	40	94

Table 1 Synthesis of (Z)-5-(4-methoxybenzylidene)thiazolidine-2,4-dione 4a via Knoevenagel condensation of 2a with
3a employing different ILs as catalyst

The reaction conditions for (*Z*)-5-(4-methoxybenzylidene)thiazolidine-2,4-dione **4a** are as follows: **2a** (1 mmol), **3a** (1 mmol), and catalysts (20 mol%) were irradiated under ultrasound irradiations at 80°C. The product was characterized by spectral techniques like IR, ¹H NMR, ¹³C NMR, and mass spectra. ^aIsolated yields after recrystallization.

Table 2 Condensation of 2a and 3a in the presence ofdifferent reaction conditions

Entry	Catalyst	Time (min)	Yield ^a
1	No catalyst + No Heating + No US	180	-
2	No catalyst + Heating (50°C)	180	-
3	Catalyst (20 mol%) + Heating (50°C)	60	<55
4	Catalyst (20 mol%) + Heating (80°C)	60	68
5	No catalyst + Heating (50°C) + US	120	<10
6	Catalyst (20 mol%) + No Heating + US	50	74
7	Catalyst (50 mol%) + No Heating + US	50	72
8	Catalyst (20 mol%) + Heating (50°C) + US	40	80
9	Catalyst (20 mol%) + Heating (80°C) + US	20	95
10	Catalyst (20 mol%) + Heating (100°C) + US	30	92

The different reaction conditions are as follows: **1a** (1 mmol), **2a** (1 mmol), and catalysts were irradiated under ultrasound irradiations (US) at different temperatures. ^aIsolated yield.

the electron-withdrawing group containing aromatic aldehydes afforded arylidene compounds 4-6 with better yields in a shorter reaction time (Table 3).

Next, the recyclability of the catalyst **1c** was studied using **2a** and **3a** as the model substrate. We observed that **1c** could be recovered by extraction of the filtrate with a particular solvent, and pure IL (colorless oil) was obtained after drying the water-rich layer under vacuum. The recovered catalyst was successfully recycled and reused for five runs.

As plausible reaction mechanism is concerned, 1c catalyzed synthesis of arylidene products 4–5 by facilitating the nucleophilic attack of 3a-3b (lactate anion abstract the active hydrogen of 3) on the electrophilic carbon of carbonyl compounds (activated by TGA cation) 2a-2e, and subsequent dehydration leads to the product formation (Scheme 2).

Conclusion

In summary, we have disclosed a clean and efficient procedure for the synthesis of pharmacologically significant thiazolidine derivatives via Knoevenagel condensation of aldehydes with 2,4-thiazolidinedione/rhodanine. The task-specific ionic liquid [TMG][Lac] catalyst used is biodegradable, recyclable, and purely environmentally benign as it is easy to prepare, without the involvement of any harmful solvents/chemicals [31]; hence, it is better than already used imidazolium-based ionic liquids [21-25] as catalysts. The scope is fairly large as the range of aldehydes and active methylene compounds used afforded products in very good to excellent yields. Other prominent features are as follows: the reaction time is shorter, no polluting volatile solvents are used, reaction work-up is simple, no toxic by-products are formed during aqueous work-up, and all these green aspects place this method at an advantageous position compared to already reported methods for these molecules of commercial value.

Methods

General

All starting materials were commercial products and were used without further purification except liquid aldehydes, which were distilled before use. Yields refer to yield of the isolated products. Melting points were determined in open capillaries in a paraffin bath and are uncorrected. Nuclear magnetic resonance spectra were obtained on a 400 MHz Bruker AMX instrument (Bruker Corporation, Billerica, MA, USA) in DMSO-d₆ using TMS as a standard. HRMS analyses were carried out using a ESI-Q TOF instrument (Bruker Corporation). Infrared spectra were recorded using a Shimadzu FT-IR-8400 s spectrophotometer (Shimadzu Corporation, Kvoto, Japan) as KBr pellets. All the reactions were studied using a SIDILU Indian-made sonic bath (Sidilu Ultrasonic Technology, Bangalore India) working at 35 kHz (constant frequency, 120 W) maintained at 80°C without mechanical stirring.

General procedure for the synthesis of arylidenethiazolidenes

A mixture of aldehyde (1 mmol), 2,4-thiazolidinedione/ rhodanine (1 mmol), and [TMG][Lac] (20 mol%) was irradiated under ultrasonic irradiation at 80°C for a few

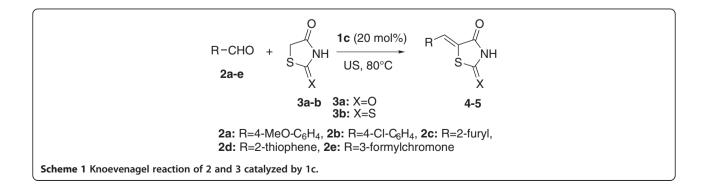


Table 3 [TMG][Lac]-catalyzed solvent-free reactions of thiazolidines 3 with aldehydes 2

Entry	Aldehydes	Thiazolidenes	Product ^a	Time (min)	Yield (%) ^b
1	2a	3a	4a	20	95
2	2b	3a	4b	15	98
3	2c	3a	4c	25	91
4	2d	3a	4d	30	92
5	2e	3a	4e	20	96
6	2a	3b	5a	15	97
7	2b	3b	5b	10	99
8	2c	3b	5c	20	92
9	2d	3b	5d	25	91
10	2e	3b	5e	15	98

^aReaction conditions: **2a-2e** (1 mmol), **3a-3b** (1 mmol), and **1c** (20 mol%) were irradiated under ultrasound irradiations at 80°C. The products were characterized by spectral techniques like IR, ¹H NMR, ¹³C NMR, and mass spectra. ^bIsolated yields after recrystallization.

minutes (see Table 3). The progress of the reaction was monitored via thin layer chromatography. After the reaction completion, the reaction mass was cooled (15° C to 20° C) and stirred with water (10 mL) for 30 min. The solid product was filtered and dried. The obtained products were recrystallized in EtOH/DMF (3:2). The products **4**–**5** were confirmed by their spectral data after comparison with authentic samples, infrared (IR), proton nuclear magnetic resonance (1H NMR), mass spectra, and melting points.

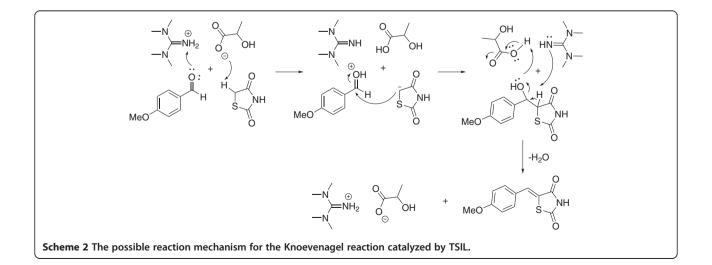
General procedure for the recovery of [TMG][Lac]

Further, the obtained filtrate was extracted with diethyl ether $(3 \times 10 \text{ mL})$, and the aqueous layer was dried under pressure. IL as a colorless oil was obtained which was further reused to catalyze more reactions.

Spectral data of reprehensive compounds

The following are the spectral data for 4a, 4e, 5b, and 5e:

- (4a): Mp. 249°C to 250°C, IR (KBr, cm⁻¹): 3393, 1671, 1605, 1434, 1201; ¹H NMR (300 MHz, DMSO-d₆) δ 3.09 (s, 3H), 7.08 (d, 2H, *J* = 8.2 Hz), 7.52 (d, 2H, *J* = 8.2 Hz), 7.61 (s, 1H), 13.71 (s, 1H). Analysis calculated for C₁₁H₉NO₂S₂: C, 52.57%; H, 3.61%; N, 5.57%; S, 25.52%; found: C, 52.78%; H, 3.95%; N, 5.48%; S, 25.79%
- (4e) Mp.: 259°C to 260°C, IR (KBr, cm⁻¹): 1647 (γ pyrone CO); ¹H NMR δ 7.54 (ddd, 1H, 6-H), 7.62 (s, 1H, C = C-H), 7.71 (d, 1H, J_{8,7} = 8.41 Hz, 8-H), 7.98 (ddd, 1H, 7-H), 8.17 (dd, 1H, J_{5,6} = 8.41 Hz, J_{5,7} = 1.68 Hz, 5-H), 8.83 (s, 1H, 2-H), 12.41 (s, 1H, NH). Analysis calculated for C₁₃H₇NO₃S₂: C, 53.98%; H, 2.42%; N, 4.84%; S, 22.15%; found: C, 53.84%; H, 2.74%; N, 4.95%; S, 21.96%
- (5b): Mp. 268°C to 269°C. IR (KBr, cm⁻¹): 3148, 1719, 1610; ¹H NMR (300 MHz, DMSO-d₆) $\delta_{\rm H}$: 7.53 (2H, m), 7.72 (2H, m), 7.76 (1H, s), 12.65 (1H, bs). Analysis calculated for $C_{10}H_6CINO_2S$: C, 50.11%; H, 2.52%; N, 5.84%; S, 13.38%; found: C, 49.87%; H, 2.63%; N, 5.92%; S, 13.78%
- (5e) Mp.: 290°C, IR (KBr, cm⁻¹): 1637 (γ pyrone CO); ¹H NMR: δ 7.58 (ddd, 1H, 6-H), 7.61 (s, 1H, C = C-H), 7.74 (d, 1H, $J_{8,7}$ = 8.40 Hz, 8-H), 7.88 (ddd, 1H, 7-H), 8.13 (dd, 1H, $J_{5,6}$ = 8.40 Hz, $J_{5,7}$ = 1.60 Hz, 5-H), 8.85 (s, 1H, 2-H), 12.48 (s, 1H, NH). Analysis calculated for C₁₃H₇NO₄S: C 57.14%, H 2.58%, N 5.13%, S 11.73%; found: C 56.84%, H 2.74%, N 5.25%, S 11.46%



The authors declare that they have no competing interests.

Acknowledgments

The authors are also thankful to the Sophisticated Analytical Instrument Facility Central Instrument Laboratory (SAIF-CIL), Panjab University, Chandigarh for the spectral analysis.

Received: 25 August 2012 Accepted: 6 February 2013 Published: 3 March 2013

References

- Carroll RT, Dluzen DE, Stinnet H, Awale PS, Funk MO, Geldenhuys WJ (2011) Structure-activity relationship and docking studies of thiazolidinedione-type compounds with monoamine oxidase B. Bioorg Med Chem Lett 21:4798–4803. doi:10.1016/j.bmcl.2011.06.060
- Bruno G, Costantino L, Curinga C, Maccari R, Monforte F, Nicolò F, Ottanà R, Vigorita MG (2002) Synthesis and aldose reductase inhibitory activity of 5-arylidene-2,4-thiazolidinediones. Bioorg Med Chem 10:1077–1084. http://dx.doi.org/10.1016/S0968-0896(01)00366-2
- Diurno MV, Mazzoni O, Correale G, Monterrey IG, Calignano A, Rana GL, Bolognese A (1999) Synthesis and structure-activity relationships of 2-(substituted phenyl)-3-3-(*N*,*N*-dimethylamino)propyl.-1,3-thiazolidin-4-ones acting as H1-histamine antagonists. IL Farmaco 54:579–583. http://dx.doi.org/10.1016/S0014-827X(99)00064-6
- Ergenc N, Capan G (1994) Synthesis and anticonvulsant activity of new 4-thiazolidone and 4-thiazoline derivatives. IL Farmaco 49:133–135
- Piscapo E, Diurno MV, Gagliardi R, Mazzoni O (1989) Studies on heterocyclic compounds: 1,3-thiazolidin-4-one derivatives. IV. Biological activity of variously substituted 2,3-diaryl-1,3-thiazolidin-4-ones. Boll Soc Ital Niol Sper 65:853–859
- Previtera T, Vigorita MG, Bisila M, Orsini F, Benetolla F, Bombieri G () 3,3'-di1,3-thiazolidine-4-one.system. VI: Structural and conformational studies on configurational isomers with antihistaminic activity. Eur J Med Chem 29:317–324. http://dx.doi.org/10.1016/0223-5234(94)90102-3
- Havrylyuka D, Zimenkovskya B, Lesyka R (2009) Synthesis and anticancer activity of novel nonfused bicyclic thiazolidinone derivatives. Phosphorus, sulfur, and silicon and the related elements. 184:638–650. doi:10.1080/ 10426500802247563
- Rawal RK, Prabhakar YS, Katti SB, De Clercq E (2005) 2-(Aryl)-3-furan-2ylmethyl-thiazolidin-4-ones as selective HIV-RT inhibitors. Bioorg Med Chem 13:6771–6776. http://dx.doi.org/10.1016/j.bmc.2005.07.063
- Wu Y, Karna S, Choi CH, Tong M, Tai HH, Na DH, Jang CH, Cho H (2011) Synthesis and biological evaluation of novel thiazolidinedione analogues as 15-hydroxyprostaglandin dehydrogenase inhibitors. J Med Chem 54:5260–5264. doi:10.1021/jm200390u
- Adachi Y, Suzuki Y, Homma N, Fukazawa M, Tamura K, Nishie I, Kuromaru O (1999) The anti-ischemic effects of CP-060S during pacing-induced ischemia in anesthetized dogs. Eur J Pharmacol 367:267–273. http://dx.doi.org/ 10.1016/S0014-2999(98)00938-8
- Safonov IG, Heerding DA, Keenan RM, Price AT, Erickson-Muller CL, Hopson CB, Levin JL, Lord KA, Tapley PM (2006) New benzimidazoles as thrombopoietin receptor agonists. Biorg Med Chem Lett 16:1212–1216. http://dx.doi.org/10.1016/j.bmcl.2005.11.096
- Lohray BB, Bhushan V, Rao PB, Madhavan GR, Murali N, Rao KN, Reddy KA, Rajesh BM, Reddy PG, Chakrabarti R, Rajagopalan R (1997) Novel indole containing thiazolidinedione derivatives as potent euglycemic and hypolipidaemic agents. Bioorg Med Chem Lett 7:785–788. http://dx.doi.org/10.1016/S0960-894X(97)00118-2
- Zhou JF, Zhu FX, Song YZ, Zhu YL (2006) Synthesis of 5arylalkylidenerhodanines catalyzed by tetrabutylammonium bromine in water under microwave irradiation. Arkivoc 14:175–180
- Pratap UR, Jawale DV, Waghmare RA, Lingampalle DL, Mane RA (2011) Synthesis of 5-arylidene-2,4-thiazolidinediones by Knoevenagel condensation catalyzed by baker's yeast. New J Chem 35:49–51. doi:10.1039/CONJ006918
- Powers JP, Piper DE, Li Y, Mayorga V, Anzola J, Chen JM, Jaen JC, Lee G, Liu J, Peterson MG, Tonn GR, Ye QY, Walker NPC, Wang Z (2006) SAR and mode of action of novel non-nucleoside inhibitors of hepatitis C NS5b RNA polymerase. J Med Chem 49:1034–1046. doi:10.1021/jm050859x

- Wrobleski ML, Reichard GA, Paliwal S, Shah S, Tsui HC, Duffy RA, Lachowicz JE, Morgan CA, Varty GB, Shih NY (2006) Cyclobutane derivatives as potent NK1 selective antagonists. Bioorg Med Chem Lett 16:3859–3863. http://dx.doi.org/10.1016/j.bmcl.2006.04.031
- Song Y, Connor DT, Doubleday R, Sorenson RJ, Sercel AD, Unangst PC, Roth BD, Gilbertsen RB, Chan K, Schrier DJ, Guglietta A, Bornemeier DA, Dyer RD (1999) Synthesis, structure-activity relationships, and in vivo evaluations of substituted di-tert-butylphenols as a novel class of potent, selective, and orally active cyclooxygenase-2 inhibitors. 1. Thiazolone and oxazolone series. J Med Chem 42:1151–1160. doi:10.1021/jm9805081
- Chowdhy MM, Michael D, Mingas P, White AJP, William DJ (2000) Syntheses and characterization of 5-substituted hydantoins and thiazolinesimplications for crystal engineering of hydrogen bonded assemblies. Crystal structures of 5-(2- pyridylmethylene)hydantoin, 5-(2pyridylmethylene)-2-thiohydantoin, 5-(2-pyridylmethylene) thiazolidine-2,4dione, 5-(2-pyridylmethylene) rhodanine and 5-(2-pyridylmethylene) pseudothiohydantoin. J Chem Soc Perkin Trans 1:3495–3504. doi:10.1039/B004312P
- Yang BY, Yang DH (2011) Solvent-free synthesis of 5-benzylidene-2thioxothiazolidin-4-ones and thiazolidine-2,4-diones catalysed by glycine under microwave irradiation. J Chem Res 4:238–239. doi:10.3184/ 174751911X13025104502362
- Yang DH, Yang BY, Chen BC, Chen SYA (2006) Convenient synthesis of 5-arylidenethiazolidine-2,4-diones on potassium fluoride-aluminium oxide. Org Prep Pro Int 38:81–85. doi:10.1080/00304940609355982
- Alizadeh A, Khodaei MM, Eshghi A (2010) A solvent-free protocol for the green synthesis of arylalkylidenerhodanines in a task-specific ionic liquid. Can J Chem 88:514–518
- 22. Jawale DV, Pratap UR, Lingampalle DL, Mane RA (2011) Dicationic ionic liquid mediated synthesis of 5-arylidine-2,4-thiazolidinediones. Chin J Chem 29:942–946. doi:10.1002/cjoc.201190192
- Gong K, He ZW, Xu Y, Fang D, Liu Z-L (2008) Synthesis of 5-benzylidene rhodanine derivatives catalyzed by 1-butyl-3-methyl imidazolium hydroxide in water. Monatsh Chem 139:913–915. doi:10.1007/s00706-008-0871-y
- Shelke KF, Sapkal SB, Madje BR, Shingate BB, Shingare MS (2009) Ionic liquid promoted an efficient synthesis of 5-arylidene-2,4-thiazolidinedione. Bull Catal Soc India 8:30–34
- Yang D-H, Chen Z-C, Chen S-Y, Zheng Q-G (2003) Organic reactions in ionic liquids; ionic liquid-accelerated three-component reaction: a rapid one-pot synthesis of 3-alkyl-5-(Z)-arylmethylidene-1,3-thiazolidine-2,4-diones 1891–1894. Synthesis. doi:10.1055/s-2003-40980
- 26. Welton T (1999) Room-temperature ionic liquids: solvents for synthesis and catalysis. Chem Rev 99:2071–2084. doi:10.1021/cr980032t
- 27. Wasserscheid P, Keim W (2000) Ionic liquids—new "Solutions" for transition metal catalysis. Angew Chem Int Ed 39:3772–3789. doi:10.1002/1521-3773 (20001103)39:21<3772::AID-ANIE3772>3.0.CO;2-5
- Dupont J, de Souza RF, Suarez PAZ (2002) Ionic liquid (molten salt) phase organometallic catalysis. Chem Rev 102:3667–3691. doi:10.1021/cr010338r
- Suresh SJS (2011) Recent advances in ionic liquids: green unconventional solvents of this century Part I. Green Chem Lett Rev 4:289–310. doi:10.1080/17518253.2011.572294
- Suresh SJS (2011) Recent advances in ionic liquids: Green unconventional solvents of this century Part II. Green Chem Lett Rev 4:311–320. doi:10.1080/17518253.2011.572295
- Gao H, Han B, Li J, Jiang T, Liu Z, Wu W, Chang Y, Zhang J (2004) Preparation of room-temperature ionic liquids by neutralization of 1,1,3, 3-tetramethylguanidine with acids and their use as media for Mannich reaction. Synth Commun 34:3083–3089. doi:10.1081/SCC-200028532
- Jiang T, Gao H, Han B, Zhao G, Chang Y, Wu W, Gao L, Yang G (2004) Ionic liquid catalyzed Henry reactions. Tetrahedron Lett 45:2699–2701. doi:10.1016/j.tetlet.2004.01.129
- Huang J, Jiang T, Gao H, Han B, Liu Z, Wu W, Chang Y, Zhao G (2004) Pd nanoparticles immobilized on molecular sieves by ionic liquids: heterogeneous catalysts for solvent-free hydrogenation. Angew Chem Int Ed 43:1397–1399. doi:10.1002/ange.200352682
- Jiang T, Zhou Y, Liang S, Liu H, Han B (2009) Hydrogenolysis of glycerol catalyzed by Ru-Cu bimetallic catalysts supported on clay with the aid of ionic liquids. Green Chem 11:1000–1006. doi:10.1039/B901425J
- Zhu A, Jiang T, Han B, Huang J, Zhang J, Ma X (2006) Study on guanidinebased task-specific ionic liquids as catalysts for direct aldol reactions without solvent. New J Chem 30:736–740. doi:10.1039/B600277C

- Zhu A, Jiang T, Wang D, Han B, Liu L, Huang J, Zhang J, Sun D (2005) Direct aldol reactions catalyzed by 1,1,3,3-tetramethylguanidine lactate without solvent. Green Chem 7:514–517. doi:10.1039/B501925G
- Chavan SS, Degani MS (2011) lonic liquid catalyzed 4,6-disubstituted-3cyano-2-pyridone synthesis under solvent-free conditions. Catal Lett 141:1693–1697. doi:10.1007/s10562-011-0700-5
- Liang S, Liu H, Zhou Y, Jiang T, Han B (2010) The tetramethylguanidinebased ionic liquid-catalyzed synthesis of propylene glycol methyl ether. New J Chem 34:2534–2536. doi:10.1039/C0NJ00502A
- Li JT, Wang SX, Chen GF, Li TS (2005) Some applications of ultrasound irradiation in organic synthesis. Curr Org Synth 2:415–436. doi:10.1002/ chin.200541232
- Cravotto G, Cintas P (2006) Power ultrasound in organic synthesis: moving cavitational chemistry from academia to innovative and large-scale applications. Chem Soc Rev 35:180–196. doi:10.1039/B503848K
- 41. Cella R, Stefani H (2009) Ultrasound in heterocycles chemistry. Tetrahedron 65:2619–2641. http://dx.doi.org/10.1016/j.tet.2008.12.027

doi:10.1186/2191-2858-3-2

Cite this article as: Suresh and Sandhu: Ultrasound-assisted synthesis of 2,4-thiazolidinedione and rhodanine derivatives catalyzed by task-specific ionic liquid: [TMG][Lac]. Organic and Medicinal Chemistry Letters 2013 3:2.

Submit your manuscript to a SpringerOpen[™] journal and benefit from:

- ► Convenient online submission
- ► Rigorous peer review
- Immediate publication on acceptance
- Open access: articles freely available online
- ► High visibility within the field
- Retaining the copyright to your article

Submit your next manuscript at > springeropen.com